## The Complete Guide to Painted Turtle Breeding

Painted turtles are one of the most popular pet turtles in the United States. They are relatively easy to care for, and they can be very rewarding pets. If you are thinking about breeding painted turtles, this guide will provide you with all the information you need to get started.



Painted Turtle Breed: The Complete Guide On Everything You Need To Know About Painted Turtle Breeding, Feeding, Housing, Care, Habitat, Temperament, Diet, Health, Lifespan, Diseases

by Beatrix Potter

★ ★ ★ ★ ★ 4.7 out of 5 Language : English File size : 1068 KB Text-to-Speech : Enabled Screen Reader : Supported Enhanced typesetting: Enabled Word Wise : Enabled Print length : 10 pages Lending : Enabled



#### **Choosing the Right Turtles**

The first step in breeding painted turtles is to choose the right turtles. You will need a male and a female turtle that are both healthy and mature. The male should be at least 3 years old, and the female should be at least 4 years old.

It is important to choose turtles that are from different bloodlines. This will help to avoid inbreeding, which can lead to health problems. You can find painted turtles for sale at pet stores, reptile shows, and online.

#### **Creating the Perfect Habitat**

Once you have chosen your turtles, you will need to create a habitat for them. The habitat should be large enough for the turtles to move around and swim in. It should also have a basking area where the turtles can get out of the water to warm up.

The water in the habitat should be clean and filtered. The temperature of the water should be between 75 and 80 degrees Fahrenheit.

You will also need to provide your turtles with a variety of food. Painted turtles are omnivores, so they will eat both plants and animals. You can feed your turtles commercial turtle food, live insects, and fresh vegetables.

#### **Breeding**

Painted turtles typically breed in the spring and summer months. The male turtle will court the female turtle by swimming around her and nudging her with his nose. If the female turtle is receptive, she will allow the male to mount her.

The male turtle will fertilize the female turtle's eggs internally. The female turtle will then lay her eggs in a nest that she has dug in the ground. The eggs will incubate for 60 to 90 days before they hatch.


#### **Caring for Hatchlings**

Once the eggs have hatched, you will need to care for the hatchlings. The hatchlings are very small and fragile, so they will need to be kept in a separate enclosure.

The enclosure should be warm and humid. You will also need to provide the hatchlings with a variety of food. The hatchlings can eat the same food as adult turtles.

The hatchlings will grow quickly, and they will be ready to be released into the wild after about a year.

Breeding painted turtles can be a rewarding experience. By following the tips in this guide, you can increase your chances of success.




Painted Turtle Breed: The Complete Guide On
Everything You Need To Know About Painted Turtle
Breeding, Feeding, Housing, Care, Habitat,
Temperament, Diet, Health, Lifespan, Diseases

by Beatrix Potter


**★** ★ ★ ★ 4.7 out of 5 Language : English : 1068 KB File size Text-to-Speech : Enabled Screen Reader : Supported Enhanced typesetting: Enabled Word Wise : Enabled Print lenath : 10 pages : Enabled Lending





# Why Didn't Anyone Say Anything? Uncovering the Hidden Truths About Sexual Assault on College Campuses

By [Author's Name] In the wake of the #MeToo movement, sexual assault has become a topic of national conversation. But while much attention has...



### Arthurian Legendarians: Faithless One - Part One - A Journey into the Heart of a Legend

In the realm of legendary tales, the Arthurian legend has captivated hearts and minds for centuries. It is a tapestry interwoven with chivalry, romance, and the eternal...